


Cree® XLamp® MK-R LEDs



PRODUCT DESCRIPTION

Built on Cree's revolutionary SC3 Technology™ platform, the XLamp MK-R LED brings new levels of price performance directional and to **LED** arrays, enabling lighting manufacturers to create the next generation of high-lumen indoor and outdoor LED lighting systems. In single-LED systems, the XLamp MK-R, with EasyWhite[™] color binning, provides the LED industry's tightest unit-to-unit color consistency. For systems using multiple LEDs, the MK-R enables manufacturers to use fewer LEDs while maintaining light output and color consistency, which translates to lower system cost.

The XLamp MK-R is optimized for directional lighting applications and is a welcome addition to applications requiring high lumen output, a compact optical source and a broad palette of color temperature and CRI values.

FEATURES

- Available in ANSI white bins as well as 4-step and 2-step EasyWhite bins at 2700 K, 3000 K, 3500 K, 4000 K, 4500 K and 5000 K CCT
- Maximum drive current: 1250 mA
- Low thermal resistance:
 1.7 °C/W
- Maximum junction temperature: 150 °C
- Binned at 85 °C
- Viewing angle: 120°
- Available in cool white, 70-, 80and 90-CRI minimums
- Unlimited floor life at
 ≤ 30 °C/85% RH
- Reflow solderable JEDEC J-STD-020C
- Electrically neutral thermal path

TABLE OF CONTENTS

Characteristics 2
Flux Characteristics, Standard
Order Codes and Bins 2
Standard Order Codes and Bins \dots 3
Relative Spectral Power
Distribution 4
Relative Flux vs. Junction
Temperature 4
Electrical Characteristics 5
Thermal Design 5
Relative Flux vs. Current 6
Relative Chromaticity vs. Current 6
Relative Chromaticity vs.
Temperature 7
Typical Spatial Distribution 7
Performance Groups - Brightness 8
Performance Groups -
Chromaticity 9
Cree EasyWhite Bins Plotted on the
1931 CIE Color Space12
Cree ANSI White Bins Plotted on
the 1931 CIE Color Space13
Bin and Order Code Formats14
Reflow Soldering Characteristics 15
Notes16
Mechanical Dimensions17
Tape and Reel18
Packaging19



CHARACTERISTICS

Characteristics	Unit	Minimum	Typical	Maximum
Thermal resistance, junction to solder point	°C/W		1.7	
Viewing angle - full width half maximum (FWHM)	degrees		120	
Temperature coefficient of voltage	mV/°C		-7	
ESD classification (HBM per Mil-Std-883D)			Class 2	
DC forward current	mA			1250
Reverse voltage	V			-5
Forward voltage (@ 700 mA, 85 °C)	V		11.7	14
LED junction temperature	°C			150

FLUX CHARACTERISTICS, STANDARD ORDER CODES AND BINS ($I_F = 700 \text{ mA}$, $T_J = 85 \text{ °C}$)

The following tables provide order codes for XLamp MK-R EasyWhite LEDs. For a complete description of the order code nomenclature, please reference Bin and Order Code Formats (page 14).

Color	сст			s Flux	2-	Step Order Code	4-Step Order Code		
Color	Range	Group	Flux (lm) @ 85°C	Flux (lm) @ 25 °C*	Chromaticity Region		Chromaticity Region		
	5000 K	H2	900	1044	50H	MKRAWT-00-0000-0D0HH250H		MKRAWT-00-0000-0D0HH250F	
	3000 K	G4	840	974	SUFI	MKRAWT-00-0000-0D0HG450H	50F	MKRAWT-00-0000-0D0HG450F	
	4500 K	H2	900	1044	45H	MKRAWT-00-0000-0D0HH245H	45F	MKRAWT-00-0000-0D0HH245F	
	4500 K	G4	840	974	45П	MKRAWT-00-0000-0D0HG445H	43F	MKRAWT-00-0000-0D0HG445F	
	4000 K	H2	900	1044	40H	MKRAWT-00-0000-0D0HH240H	40F	MKRAWT-00-0000-0D0HH240F	
80-CRI	4000 K	G4	840	974	40П	MKRAWT-00-0000-0D0HG440H	401	MKRAWT-00-0000-0D0HG440F	
EasyWhite	3500 K	H2	900	1044	35H	MKRAWT-00-0000-0D0HH235H	35F	MKRAWT-00-0000-0D0HH235F	
	3300 K	G4	840	974	3311	MKRAWT-00-0000-0D0HG435H		MKRAWT-00-0000-0D0HG435F	
	3000 K	G4	840	974	30H	MKRAWT-00-0000-0D0HG430H	30F	MKRAWT-00-0000-0D0HG430F	
	3000 K	G2	780	905	3011	MKRAWT-00-0000-0D0HG230H	301	MKRAWT-00-0000-0D0HG230F	
	2700 K	G2	780	905	27H	MKRAWT-00-0000-0D0HG227H	27F	MKRAWT-00-0000-0D0HG227F	
	2700 K	F4	730	847	2/11	MKRAWT-00-0000-0D0HF427H	276	MKRAWT-00-0000-0D0HF427F	
	3000 K	E4	635	737	30H	MKRAWT-00-0000-0D0UE430H	30F	MKRAWT-00-0000-0D0UE430F	
90-CRI	3000 K	E2	590	684	эип	MKRAWT-00-0000-0D0UE230H	JUF	MKRAWT-00-0000-0D0UE230F	
EasyWhite	2700 K	E2	590	684	27H	MKRAWT-00-0000-0D0UE227H	27F	MKRAWT-00-0000-0D0UE227F	
2	2700 K	D4	550	638	2/11	MKRAWT-00-0000-0D0UD427H	2/1	MKRAWT-00-0000-0D0UD427F	

Notes:

- Cree maintains a tolerance of \pm 7% on flux and power measurements, \pm 0.005 on chromaticity (CCx, CCy) measurements and \pm 2 on CRI measurements.
- · Minimum CRI for 80-CRI White is 80.
- Minimum CRI for 90-CRI White is 90.
- * Flux values @ 25 °C are calculated and for reference only.



STANDARD ORDER CODES AND BINS, ANSI WHITE ($I_F = 700 \text{ mA}, T_J = 85 \text{ °C}$)

					XLamp	MK-R Standard ANSI Kit Codes		
Chro	omaticity		um Lumii 1) @ 700	nous Flux mA**		Order	Codes	
Kit	сст	Flux Flux Code (Im)@ (Im)@ 85 °C 25 °C*			65 CRI Typical	70 CRI Minimum	80 CRI Minimum	90 CRI Minimum
					AN	SI White (2700 K - 8300 K)	,	
		J2	1040	1206	MKRAWT-00-0000-0D00J2051			
51	6200 K	H4	970	1125	MKRAWT-00-0000-0D00H4051	MKRAWT-00-0000-0D0BH4051		
		H2	900	1044		MKRAWT-00-0000-0D0BH2051		
		J2	1040	1206	MKRAWT-00-0000-0D00J20E1			
E1	6500 K	H4	970	1125	MKRAWT-00-0000-0D00H40E1	MKRAWT-00-0000-0D0BH40E1		
		H2	900	1044		MKRAWT-00-0000-0D0BH20E1		
		J2	1040	1206	MKRAWT-00-0000-0D00J20E2			
E2	5700 K	H4	970	1125	MKRAWT-00-0000-0D00H40E2	MKRAWT-00-0000-0D0BH40E2		
		H2	900	1044		MKRAWT-00-0000-0D0BH20E2		
		H4	970	1125	MKRAWT-00-0000-0D00H40E3	MKRAWT-00-0000-0D0BH40E3		
E3	5000 K	H2	900	1044	MKRAWT-00-0000-0D00H20E3	MKRAWT-00-0000-0D0BH20E3	MKRAWT-00-0000-0D0HH20E3	
		G4	840	974			MKRAWT-00-0000-0D0HG40E3	
		H4	970	1125	MKRAWT-00-0000-0D00H40E4	MKRAWT-00-0000-0D0BH40E4		
E4	4500 K	H2	900	1044	MKRAWT-00-0000-0D00H20E4	MKRAWT-00-0000-0D0BH20E4	MKRAWT-00-0000-0D0HH20E4	
		G4	840	974			MKRAWT-00-0000-0D0HG40E4	
E5	4000 K	H2	900	1044	MKRAWT-00-0000-0D00H20E5	MKRAWT-00-0000-0D0BH20E5	MKRAWT-00-0000-0D0HH20E5	
LJ	4000 K	G4	840	974	MKRAWT-00-0000-0D00G40E5	MKRAWT-00-0000-0D0BG40E5	MKRAWT-00-0000-0D0HG40E5	
E6	3500 K	H2	900	1044		MKRAWT-00-0000-0D0BH20E6	MKRAWT-00-0000-0D0HH20E6	
	3300 K	G4	840	974		MKRAWT-00-0000-0D0BG40E6	MKRAWT-00-0000-0D0HG40E6	
		G4	840	974			MKRAWT-00-0000-0D0HG40E7	
		G2	780	905			MKRAWT-00-0000-0D0HG20E7	
E7	3000 K	F4	730	847				
L/	3000 K	F2	680	789				
		E4	635	737				MKRAWT-00-0000-0D0UE40E7
		E2	590	684				MKRAWT-00-0000-0D0UE20E7
		G2	780	905			MKRAWT-00-0000-0D0HG20E8	
		F4	730	847			MKRAWT-00-0000-0D0HF40E8	
E8	2700 K	F2	680	789				
LU	2700 K	E4	635	737				
		E2	590	684				MKRAWT-00-0000-0D0UE20E8
		D4	550	638				MKRAWT-00-0000-0D0UD40E8

^{**} Cree XLamp MK-R order codes specify only a minimum flux bin and not a maximum. Cree may ship reels in flux bins higher than the minimum specified by the order code without advance notice. Shipments will always adhere to the chromaticity restrictions specified by the order code.

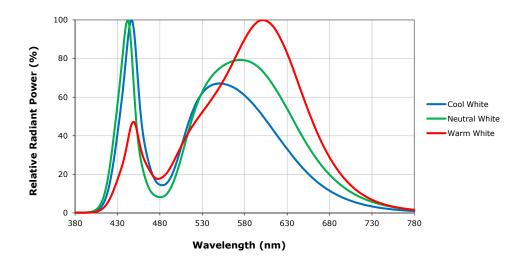
^{*} Flux values @ 25 °C are calculated and for reference only.

[•] For information on chromaticity bins contained in the kits listed above, please reference the Performance Groups - Chromaticity section starting on page 8.

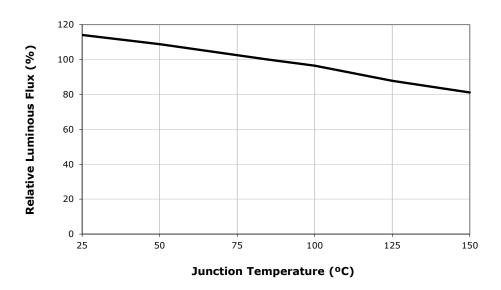
Minimum CRI for 70-CRI White is 70.



RELATIVE SPECTRAL POWER DISTRIBUTION

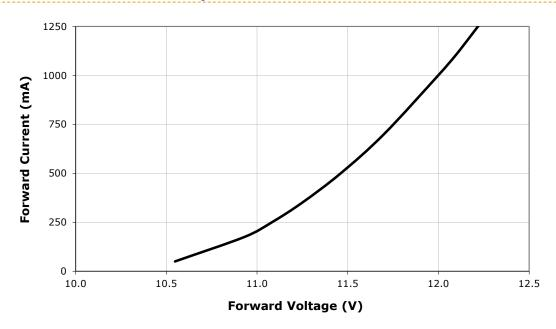


RELATIVE FLUX VS. JUNCTION TEMPERATURE ($I_F = 700 \text{ mA}$)



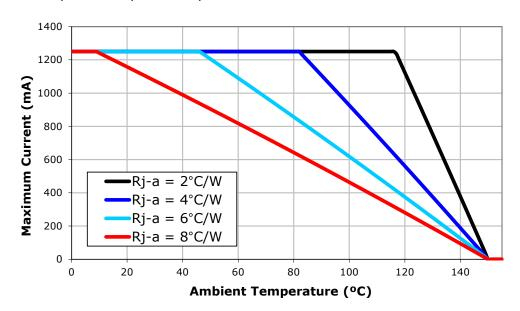


ELECTRICAL CHARACTERISTICS (T₁ = 85 °C)



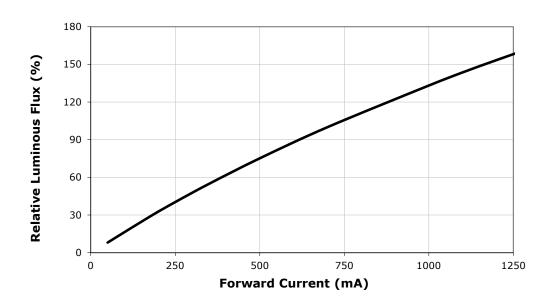
THERMAL DESIGN

The maximum forward current is determined by the thermal resistance between the LED junction and ambient. It is crucial for the end product to be designed in a manner that minimizes the thermal resistance from the solder point to ambient in order to optimize lamp life and optical characteristics.

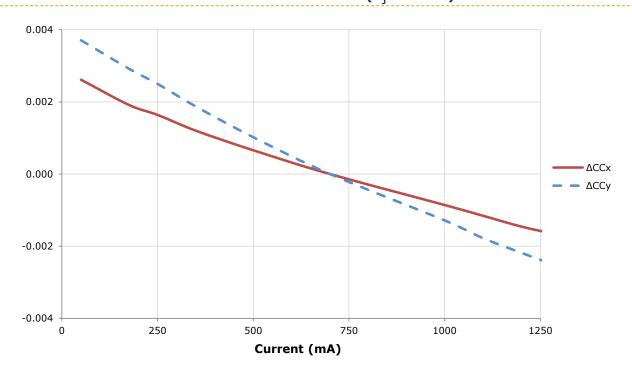




RELATIVE FLUX VS. CURRENT ($T_1 = 85 \, ^{\circ}$ C)

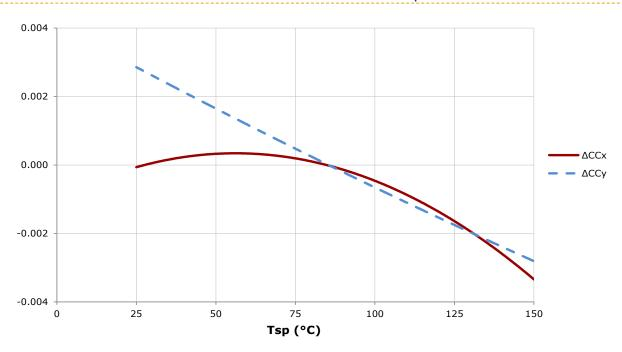


RELATIVE CHROMATICITY VS. CURRENT - WARM WHITE $(T_1 = 85 \text{ }^{\circ}\text{C})$

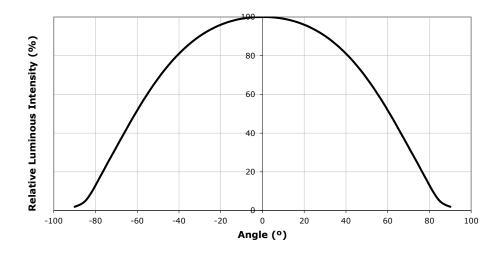




RELATIVE CHROMATICITY VS. TEMPERATURE - WARM WHITE ($I_F = 700 \text{ mA}$)



TYPICAL SPATIAL DISTRIBUTION





PERFORMANCE GROUPS - BRIGHTNESS ($I_F = 700 \text{ mA}, T_J = 85 \text{ °C}$)

XLamp MK-R LEDs are tested for luminous flux and placed into one of the following bins.

Group Code	Min. Luminous Flux @ 700 mA	Max. Luminous Flux @ 700 mA
D2	510	550
D4	550	590
E2	590	635
E4	635	680
F2	680	730
F4	730	780
G2	780	840
G4	840	900
H2	900	970
H4	970	1040
J2	1040	1120
J4	1120	1200
K2	1200	1290



PERFORMANCE GROUPS - CHROMATICITY (T_J = 85 °C)

XLamp MK-R LEDs are tested for chromaticity and placed into one of the regions defined by the following bounding coordinates.

EasyWhi	EasyWhite Color Temperatures – 4-Step								
Code	ССТ	х	У						
		0.3407	0.3459						
50F	5000 K	0.3415	0.3586						
SUF	5000 K	0.3499	0.3654						
		0.3484	0.3521						
		0.3674	0.3772						
45F	4500 K	0.3582	0.3710						
451	4300 K	0.3562	0.3573						
		0.3642	0.3625						
	4000 K	0.3744	0.3685						
40F		0.3782	0.3837						
401		0.3912	0.3917						
		0.3863	0.3758						
		0.3981	0.3800						
35F	3500 K	0.4040	0.3966						
331	3300 K	0.4186	0.4037						
		0.4116	0.3865						
		0.4242	0.3919						
30F	3000 K	0.4322	0.4096						
301	3000 K	0.4449	0.4141						
		0.4359	0.3960						
		0.4475	0.3994						
27F	2700 K	0.4573	0.4178						
2/1	2700 K	0.4695	0.4207						
		0.4586	0.4021						

EasyWhi	te Color Ter	nperatures	– 2-Step
Code	ССТ	x	У
		0.3429	0.3507
FOLL	5000 K	0.3434	0.3571
50H	5000 K	0.3475	0.3604
		0.3469	0.3539
		0.3643	0.3720
45H	4500 K	0.3597	0.3689
45П	4500 K	0.3587	0.3620
		0.3628	0.3647
		0.3784	0.3741
40H	4000 K	0.3804	0.3818
4011		0.3867	0.3857
		0.3844	0.3778
		0.4030	0.3857
35H	3500 K	0.4061	0.3941
3311	3300 K	0.4132	0.3976
		0.4099	0.3890
		0.4291	0.3973
30H	3000 K	0.4333	0.4062
30П	3000 K	0.4395	0.4084
		0.4351	0.3994
		0.4528	0.4046
27H	2700 K	0.4578	0.4138
2/H	2700 K	0.4638	0.4152
		0.4586	0.4060



PERFORMANCE GROUPS - CHROMATICITY (T₁ = 85 °C) - CONTINUED

	ANSI White Bins												
Code	ССТ	Bin Code	x	у	Bin Code	x	у	Bin Code	x	у	Bin Code	х	у
			0.2920	0.3060		0.2950	0.2970		0.3048	0.3207		0.3068	0.3113
		0A0	0.2984	0.3133	0R0	0.3009	0.3042	1A0	0.3130	0.3290	1R0	0.3144	0.3186
		UAU	0.3009	0.3042	UKU	0.3037	0.2937	IAU	0.3144	0.3186	IRU	0.3161	0.3059
			0.2950	0.2970		0.2980	0.2880	0.3068	0.3113		0.3093	0.2993	
			0.2895	0.3135	0S0	0.2870	0.3210		0.3028	0.3304		0.3005	0.3415
		0B0	0.2962	0.3220		0.2937	0.3312	1B0	0.3115	0.3391	150	0.3099	0.3509
			0.2984	0.3133	050	0.2962	0.3220		0.3130	0.3290		0.3115	0.3391
054	6200 14		0.2920	0.3060		0.2895	0.3135		0.3048	0.3207		0.3028	0.3304
051	6200 K		0.2962	0.3220	0T0	0.2937	0.3312		0.3115	0.3391		0.3099	0.3509
		0C0	0.3028	0.3304		0.3005	0.3415		0.3205	0.3481		0.3196	0.3602
		000	0.3048	0.3207	010	0.3028	0.3304	100	0.3213	0.3373	110	0.3205	0.3481
			0.2984	0.3133		0.2962	0.3220		0.3130	0.3290		0.3115	0.3391
			0.2984	0.3133		0.3009	0.3042		0.3130	0.3290		0.3144	0.3186
		000	0.3048	0.3207		0.3068	0.3113	100	0.3213	0.3373	1U0	0.3221	0.3261
		0D0 0.3068 0.3113 0.3093 0.2993	0.2993	1D0	0.3221	0.3261	100	0.3231	0.3120				
			0.3009	0.3042		0.3037	0.2937		0.3144	0.3186		0.3161	0.3059

	ANSI White Bins												
Code	сст	Bin Code	х	у	Bin Code	х	У	Bin Code	х	у			
			0.3215	0.3350		0.3222	0.3243		.3371	.3490			
		2A0	0.3290	0.3417	2R0	0.3290	0.3300	3A0	.3451	.3554			
		ZAU	0.3290	0.3300	ZKU	0.3290	0.3180	SAU	.3440	.3427			
			0.3222	0.3243		0.3231	0.3120		.3366	.3369			
			0.3207	0.3462	250	0.3196	0.3602		.3376	.3616			
		2B0	0.3290	0.3538		0.3290	0.3690	3B0	.3463	.3687			
		260	0.3290	0.3417		0.3290	0.3538		.3451	.3554			
0.51	6300 K		0.3215	0.3350		0.3207	0.3462		.3371	.3490			
051	6200 K		0.3290	0.3538		0.3290	0.3690		.3463	.3687			
		2C0	0.3376	0.3616	2T0	0.3381	0.3762	3C0	.3551	.3760			
		200	0.3371	0.3490	210	0.3376	0.3616	300	.3533	.3620			
			0.3290	0.3417		0.3290	0.3538		.3451	.3554			
			0.3290	0.3417		0.3290	0.3300		.3451	.3554			
		200	0.3371	0.3490	2110	0.3366	0.3369	200	.3533	.3620			
		2D0	0.3366	0.3369	2U0	0.3361	0.3245	3D0	.3515	.3487			
			0.3290	0.3300		0.3290	0.3180		.3440	.3427			



PERFORMANCE GROUPS - CHROMATICITY (T₁ = 85 °C) - CONTINUED

	ANSI White Bins									
Code	ССТ	Bin Code	х	у						
			0.3048	0.3207						
		1A0	0.3130	0.3290						
		IAU	0.3144	0.3186						
			0.3068	0.3113						
			0.3028	0.3304						
		1B0	0.3115	0.3391						
			0.3130	0.3290						
0E1		CE00 K	6500 K	6500 K	CE00 K		0.3048	0.3207		
UEI	6500 K	1C0	0.3115	0.3391						
			0.3205	0.3481						
		100	0.3213	0.3373						
			0.3130	0.3290						
			0.3130	0.3290						
		1D0	0.3213	0.3373						
		100	0.3221	0.3261						
			0.3144	0.3186						

	ANSI White Bins									
Code	ССТ	Bin Code	x	у						
			0.3215	0.3350						
		2A0	0.3290	0.3417						
		ZAU	0.3290	0.3300						
			0.3222	0.3243						
			0.3207	0.3462						
		2B0 2C0	0.3290	0.3538						
			0.3290	0.3417						
052			0.3215	0.3350						
0E2	5700 K		0.3290	0.3538						
			0.3376	0.3616						
		200	0.3371	0.3490						
			0.3290	0.3417						
			0.3290	0.3417						
		200	0.3371	0.3490						
		2D0	0.3366	0.3369						
			0.3290	0.3300						

	ANSI White Bins										
Code	ССТ	Bin Code	x	У							
			.3371	.3490							
		3A0	.3451	.3554							
		SAU	.3440	.3427							
			.3366	.3369							
			.3376	.3616							
	3B0	3B0	.3463	.3687							
			.3451	.3554							
0E3		.3371	.3490								
UES	3000 K		.3463	.3687							
		3C0	.3551	.3760							
		300	.3533	.3620							
			.3451	.3554							
			.3451	.3554							
		200	.3533	.3620							
		3D0	.3515	.3487							
			.3440	.3427							

ANSI White Bins					
Code	ССТ	Bin Code	x	У	
			.3530	.3597	
		CCT Bin X y	.3615	.3659	
			.3521		
			.3465		
			.3548	.3736	
	4500 K		400	.3641	.3804
		480	.3615	.3736 .3804 .3659 .3597 .3804	
054			.3530	.3597	
0E4		.3641 .3736 4C0	.3641	.3804	
			.3736	.3874	
			.3702	.3722	
			0 .3590 .3521 .3512 .3465 .3548 .3736 .3641 .3804 .3615 .3659 .3530 .3597 .3641 .3804 .3736 .3874 .3702 .3722 .3615 .3659 .3668 .3957 .3771 .4034 0 .3736 .3874	.3659	
			.3668	.3957	
			400	.3771	.4034
		4D0	.3736	.3874	
			.3641	.3804	

ANSI White Bins				
Code	ССТ	Bin Code	х	У
			.3670	.3578
		540	.3702	.3722
		5A0	.3825	.3798
			.3783	.3646
			.3702	.3722
	4000 K	5B0	.3736	.3874
		360	.3869	.3958
055			.3825	.3798
0E5			.3825	.3798
			.3869	.3958
		300	.4006	.4044
		.3869 5C0	.3875	
			.3783	.3646
		ED0	.3825	.3798
		5D0	.3950	.3875
			.3898	.3716

ANSI White Bins				
Code	ССТ	Bin Code	x	У
		6A0	.3889	.3690
			.3941	.3848
		OAU	.4080 .3916	.3916
			.4017	.3751
		6B0	.3941	.3848
			.3996	.4015
	3500 K		.4146	.3751
056			.4080	
0E6			.4080	.3916
		6C0	.4146	.4089
		000	.4299	.4165
			.4221	.3984
			.4017	.3751
		600	.4080	.3916
		6D0	.4221	.3984
			.4147	.3814

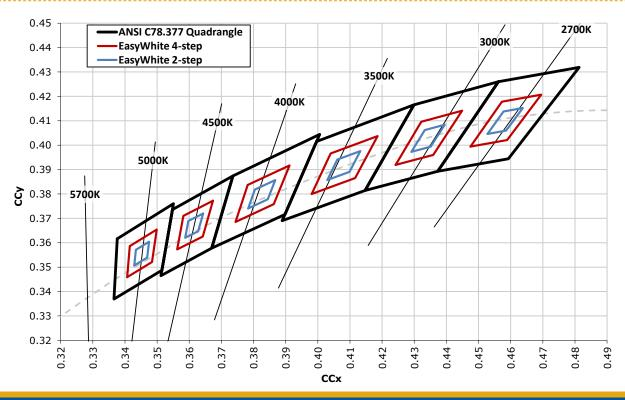


PERFORMANCE GROUPS - CHROMATICITY (T₁ = 85 °C) - CONTINUED

ANSI White Bins					
Code	ССТ	Bin Code	x	У	
			.4147	.3814	
		7A0 .4342	.4221	.3984	
			.4342	.4028	
			.4259	.3853	
			.4221	.3984	
	3000 K		7B0	.4299	.4165
		750	.4430	.4212	
0E7			.4342	.4028	
UE7		7C0 .4342 .4430 .4562 .4465	.4342	.4028	
			.4430	.4212	
			.4562	.4260	
			.4465	.4071	
			.4259	.3853	
			70.0	.4342	.4028
		7D0	.4465	.4071	
			.4373	.3893	

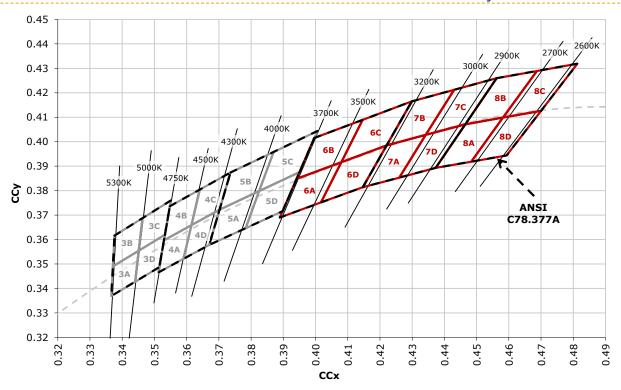
ANSI White Bins					
Code	ССТ	Bin Code	x	У	
	2700 K		.4373	.3893	
		040	.4465	.4071	
		8A0	.4582 .4099	.4099	
			.4483	.3919	
			.4465	.4071	
			8B0	.4562	.4260
		880	.4687	.3919 .4071 .4260 .4289 .4099 .4099	
0E8			.4582	.4099	
UEO		.4582 .4687 8C0 .4813	.4582	.4099	
			.4687	.4289	
			.4319		
			.4700	.4126	
			.4483	.3919	
			.4582	.4099	
		8D0	.4700	.4126	
			.4593	.3944	

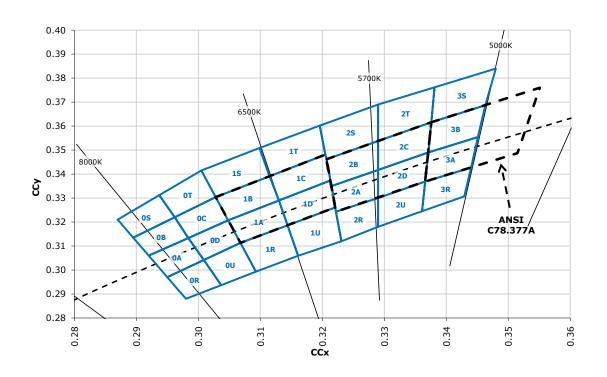
CREE EASYWHITE BINS PLOTTED ON THE 1931 CIE COLOR SPACE $(T_1 = 85 \text{ °C})$





CREE ANSI WHITE BINS PLOTTED ON THE 1931 CIE COLOR SPACE (T, = 85 °C)

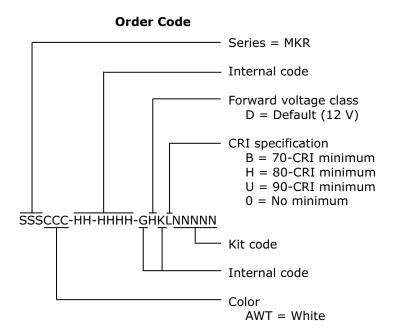


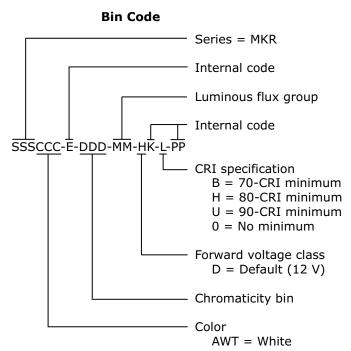




BIN AND ORDER CODE FORMATS

Bin codes and order codes are configured as follows.



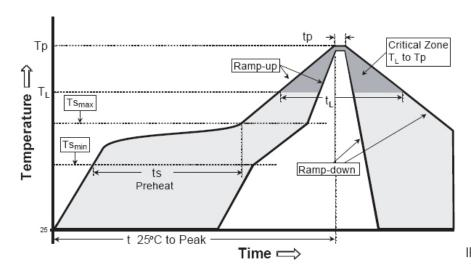




REFLOW SOLDERING CHARACTERISTICS

In testing, Cree has found XLamp MK-R LEDs to be compatible with JEDEC J-STD-020C, using the parameters listed below. As a general guideline, Cree recommends that users follow the recommended soldering profile provided by the manufacturer of solder paste used.

Note that this general guideline may not apply to all PCB designs and configurations of reflow soldering equipment.



IPC/JEDEC J-STD-020C

Profile Feature	Lead-Based Solder	Lead-Free Solder
Average Ramp-Up Rate (Ts _{max} to Tp)	3 °C/second max.	3 °C/second max.
Preheat: Temperature Min (Ts _{min})	100 °C	150 °C
Preheat: Temperature Max (Ts _{max})	150 °C	200 °C
Preheat: Time (ts _{min} to ts _{max})	60-120 seconds	60-180 seconds
Time Maintained Above: Temperature (T _L)	183 °C	217 °C
Time Maintained Above: Time (t _L)	60-150 seconds	60-150 seconds
Peak/Classification Temperature (Tp)	215 °C	260 °C
Time Within 5 °C of Actual Peak Temperature (tp)	10-30 seconds	20-40 seconds
Ramp-Down Rate	6 °C/second max.	6 °C/second max.
Time 25 °C to Peak Temperature	6 minutes max.	8 minutes max.

Note: All temperatures refer to the topside of the package, measured on the package body surface.



NOTES

Lumen Maintenance Projections

Cree now uses standardized IES LM-80-08 and TM-21-11 methods for collecting long-term data and extrapolating LED lumen maintenance. For information on the specific LM-80 data sets available for this LED, refer to the public LM-80 results document at www.cree.com/xlamp_app_notes/LM80_results.

Please read the XLamp Long-Term Lumen Maintenance application note at www.cree.com/xlamp_app_notes/lumen_maintenance for more details on Cree's lumen maintenance testing and forecasting. Please read the XLamp Thermal Management application note at www.cree.com/xlamp_app_notes/thermal_management for details on how thermal design, ambient temperature, and drive current affect the LED junction temperature.

Moisture Sensitivity

In testing, Cree has found XLamp MK-R LEDs to have unlimited floor life in conditions ≤30 °C/85% relative humidity (RH). Moisture testing included a 168-hour soak at 85 °C/85% RH followed by 3 reflow cycles, with visual and electrical inspections at each stage.

Cree recommends keeping XLamp LEDs in their sealed moisture-barrier packaging until immediately prior to use. Cree also recommends returning any unused LEDS to the resealable moisture-barrier bag and closing the bag immediately after use.

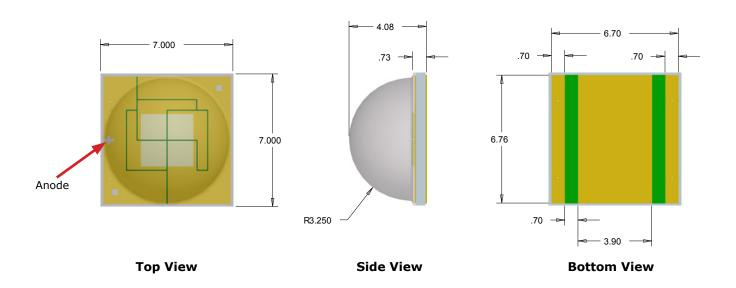
Vision Advisory Claim

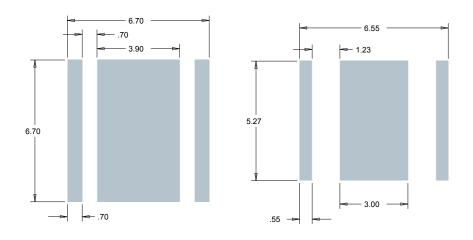
WARNING: Do not look at exposed lamp in operation. Eye injury can result. See the Eye Safety application note at www. cree.com/xlamp_app_notes/led_eye_safety.



MECHANICAL DIMENSIONS

All measurements are ±.13 mm unless otherwise indicated.





Recommended PCB Solder Pad

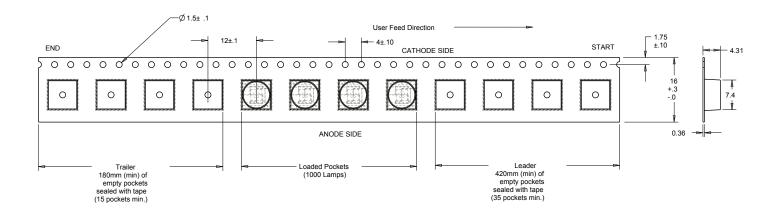
Recommended Stencil Pattern (Shaded Area Is Open)

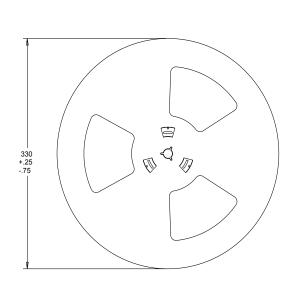


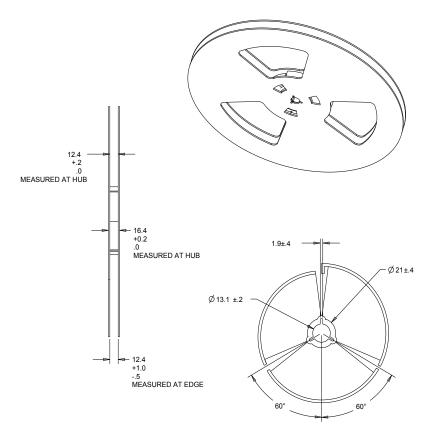
TAPE AND REEL

All Cree carrier tapes conform to EIA-481D, Automated Component Handling Systems Standard.

All dimensions in mm.









PACKAGING

Label with Cree Bin Code, Qty, Reel ID

Label with Cree Order Code, Qty, Reel ID, PO # Label with Cree Bin Code, Qty, Reel ID

